



# PW3

# Wide Body Passthrough Warewasher – 500mm x 600mm Rack W 1305mm x D 820mm x H 1695mm

The Washtech Warewashing range represents the most powerful utensil and container washing units in the Washtech line up. These machines are built to increase the efficiency of many operations by promoting continuous clean up. With powerful wash pumps, large internal chambers and a range of cycle times, the savings in labour, water, chemicals and energy assure rapid payback times.

Washtech's PW3 is a highly versatile passthrough warewasher capable of washing large objects such as crates, bins and bowls. It is highly efficient, with lower water consumption than conventional sink or water blaster washing and takes far less time. The PW3 can be easily installed into benches for easy passthrough operation eliminating the need to lift heavy items in and out of the machine. It also comes standard with easy to use controls and multiple cycle times to wash a wide range of soil levels making it the perfect machine for bakeries, butcheries and food processing operations.

#### **Standard Features**

- · Versatile 2, 4 and 6 minute cycles
- Double filtration system including stainless steel scrap trays and pump filters.
- Considerably large internal chamber with usable area W 1050mm x D 640mm x H 650mm
- Easy to open counter sprung hood granting access to the internal chamber from 3 different sides
- Reliable results through robust stainless steel rinse arms with precision stainless jets
- Two powerful wash pumps recirculate water at nominal 1600 litres per minute ensuring items are thoroughly washed.
- · Easy to maintain electromechanical design
- · Durable stainless steel construction
- Moffat's Comprehensive 5-2-1 Warranty
- · Detergent pump fitted
- Low hot water consumption of 4.0 litres per cycle
- Fast recovery between cycles through powerful rinse heating

### Includes:

- 1x 600 70028 500mm dish rack
- 1x 600 70029 500mm cup rack
- 1x C660508 cutlery basket
- 1 x K0452 435mm cup cover

















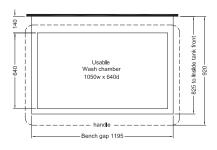




# **PW3**

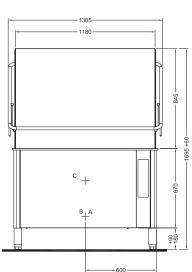
Wide Body Passthrough Warewasher -500mm x 600mm Rack

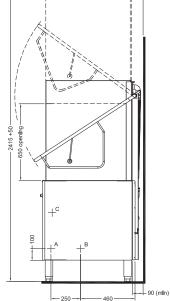
# W 1305mm x D 820mm x H 1695mm





All Dimensions in mm







moffat.com.au

#### Australia Moffat Pty Limited

# Victoria/Tasmania

740 Springvale Road Mulgrave, Victoria 3170 Telephone 03-9518 3888 Facsimile 03-9518 3833 vsales@moffat.com.au www.moffat.com.au

### New South Wales

Telephone 02-8833 4111 nswsales@moffat.com.au

#### South Australia

Telephone 03-9518 3888 vsales@moffat.com.au

#### Queensland

Telephone 07-3630 8600 qldsales@moffat.com.au

#### Western Australia

Telephone 08-9202 6820 bgarcia@moffat.com.au

#### ISO9001

All Washtech products are designed and manufactured by Washtech using the internationally recognised ISO9001 quality management system, covering design, manufacture and final high quality at all times.

In line with policy to continually develop and improve its products, Washtech reserves the right to change specifications and design without notice.



© Copyright Moffat Ltd Moffat / 1116

#### A Hot Water

Temperature Connection 3/4" male hose supplied 200-350kPa Pressure Flow 20 litres per min Potable & soft Backflow Prevention Dual Check Valve (DCV)

4.0 litres per cycle

Consumption B Waste

> Connection 1.5" BSP 2" BSP

### C Electrical

Rinse

415V 50Hz 30A Three phase **Maximum Power Consumption** Three phase 18.0kW Heating

5.0kW Wash 10.0kW

#### **Dimensions**

1305mm Width Depth 820mm Height 1695mm Weight 220kg

## **Packed Dimensions**

1450mm Width Depth 1050mm Height 1770mm Weight 276kg Cubicmetres

#### **Water Quality Requirements**

рΗ Hardness ppm Min 20 Max 100 8 SO Fe Mn Cu CL, Max mg/l 100 400 0.05 0.1 0.5

Refer operator manual for installation instructions

